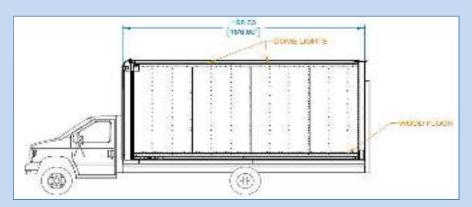
# 1022 - 16' DRY BOX WITH RAILGATE

# 2021 CHEVY EXPRESS 4500 CUTAWAY MODEL: CG33903

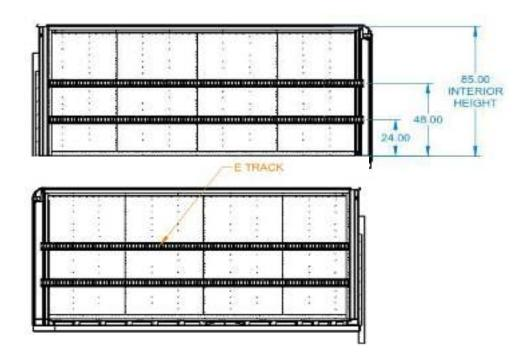


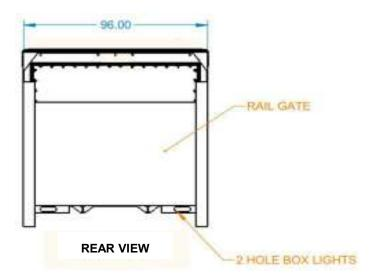


CAP COST: \$52,216.30

NOTE: All Images are strictly for reference purposes only.

Items installed may appear physically different on your specific vehicle.





**CURB SIDE** 

# 1022 16'-DRY BOX-RAILGATE

#### 96" WIDE OUTSIDE

## 16' LONG X 85" HIGH INTERIOR

FRP FRONT WALL

1 1/8 " LAMINATED HARDWOOD FLOOR

Z POST 16" ON CENTER

- 2 DOME LIGHTS INSIDE BOX
- 2 ROWS RECESSED E TRACK EACH SIDE OF BODY 24" AND 48" OC FROM FLOOR
- 6 16FT RATCHET STRAPS

PREMIUM WHITING REAR ROLLUP DOOR

WALTCO MDL AP AF 54"X89"+12 LIFTGATE - INCLUDES HAND HELD REMOTE

12" 14 GAUGE GALVANIZED SCUFF LINER FRONT & SIDES

2 - LIGHTED GRAB HANDLES AT ROLL UP REAR OF BODY

ANTI SAIL MUD FLAPS

## **SAFETY EQUIPMENT**

**DOT LIGHTS AND REFLECTORS** 

**BACK UP ALARM** 

CONNECT REAR VISION CAMERA

# 2021 CHEVY EXPRESS 4500 CUTAWAY MODEL: CG33903

Type Code	Description
GAZ	(0 P) Summit White
52G	(0 I) Neutral w/Custom Cloth Seat Trim
2WT	Preferred Equipment Group 2WT
5H1	SEO: 2 Additional Keys For Single Key System Provides 2 additional spare keys for a total of 4. Keys will be cut but not programmed. Note: programming of keys is at customer's expense. Programming keys is not a warranty expense.
AS5	Reclining High-Back Bucket Seats w/Inboard Armrests Includes head restraints.  • BA3:Engine Cover Console w/Swing-Out Storage Bin
AU3	Power Door Locks w/Lock-Out Protection
BA3	Engine Cover Console w/Swing-Out Storage Bin
BNC	Body Soft-Mount Donut & Bolt For mounting Upfit body to chassis.
C7I	GVWR: 14,200 lbs (6,441 kgs)
DHC	Wide-Stance Sail Panel Mounted Outside Mirrors Provides Velvac convex combination right and left hand outside rear view mirrors that are sail panel mounted with arms that provide a wide stance. Mirrors can be utilized with bodies that are up to 96 inch width. Mirrors provide a 63.3 sq. inch flat glass positioned over a 30.1 sq. inch convex glass within a common head. Mirrors are shipped loose in vehicle.
DRJ	Inside Rearview Mirror w/Rr Vision Camera Display
GT5	4.10 Rear Axle Ratio
L8T	Engine: 6.6L V8 DI VVT Includes external oil cooler.
MYD	Transmission: HD Electronic 6-Speed Automatic w/OD Includes tow/haul mode, cruise grade braking, powertrain grade braking and tap-up/tap-down driver shift control.
NC7	Federal Emissions Override For vehicles ordered by dealers in Federal emission states with (YF5) or (NE1) emissions - Not required for vehicles being shipped to California, Connecticut, Delaware, Maine, Maryland, Massachusetts, New Jersey, New York, Oregon, Pennsylvania, Rhode Island, Vermont or Washington.
QT4	Wheels: 16" x 6.5" 8-Lug Painted Steel HD (6) (40.6 cm x 16.5 cm).
R05	Dual Rear Wheel Configuration
US8	Radio: AM/FM Stereo w/CD/MP3 Player Includes seek-and-scan, digital clock, auto-tone control, Radio Data System (RDS), TheftLock, random select, auxiliary jack and 2 front door speakers.
	USR:USB Port
UVC	Rear Vision Camera Camera and cable shipped loose.

WARANT	Fleet Customer Powertrain Limited Warranty Fleet designated delivery types come with 5 years/100,000 miles of coverage for the Powertrain Limited Warranty. Coverage includes the engine, transmission/transaxle, transfer case, drive systems and emission control systems. In addition courtesy transportation and roadside assistance is also covered for 5 years/100,000 miles.	
XHF	Tires: Front LT225/75R16E AS BW Jack and spare tire equipment bracket are not included.	
YF5	California State Emissions Requirements	
YHF	Tires: Rear LT225/75R16E AS BW Jack and spare tire equipment bracket are not included.	
ZQ2	Power Convenience Package  • A31:Power Windows  • AU3:Power Door Locks w/Lock-Out Protection	
ZQ3	Driver Convenience Package  TILT:Tilt-Wheel  K34:Cruise Control	
ZX2	Driver & Front Passenger High-Back Bucket Seats Includes head restraints.	
ZY1	Solid Paint	
~~G	Custom Cloth Seat Trim	
Standard Equipment		

#### **Powertrain**

Engine--6.6L V-8 OHV gasoline direct injection 16 valve engine

Ignition Type--Spark ignition

Engine Location & Orientation--Longitudinal engine

Engine Head & Block--Iron engine block, aluminum engine head

Engine Cylinders--V-8

Variable Valve Timing--Variable valve control

recommended fuel--Regular unleaded

Alternator--150 amp alternator

Battery--600 CCA battery with run down protection

Engine Oil Cooler--Engine oil cooler

Transmission--6-speed electronic automatic transmission with overdrive

Transmission Lock-up--Transmission lock-up

Driver Selectable Program--Driver selection

Tip-Auto--Sequential shift control

Transmission Oil Cooler--Transmission oil cooler

Drive--Rear-wheel drive

Traction Control--ABS and driveline traction control

Axle Ratio--4.10 axle ratio

Exhaust--Partial stainless steel exhaust

Emission Type--Federal emissions

Powertrain Type--None

## **Steering and Suspension**

Steering--Hydraulic power-assist re-circulating ball steering

Brakes--4-wheel disc brakes with front vented discs

Electronic Stability--StabiliTrak electronic stability

Front Suspension Independence--Front independent suspension

Front Suspension Type--Front short and long arm suspension

Front Anti-Roll Bars--Front anti-roll bar

Front Springs--Front coil springs

Rear Suspension Independence--Rigid rear axle

Rear Suspension Type--Rear leaf suspension

Rear Springs--Rear leaf springs

Wheels--Front and dual rear 16.0" x 6.50" painted steel wheels

Wheel Covers--Hub wheel covers

Tires--LT225/75SR16.0E BSW AS front and rear tires

#### Safety

ABS--4-wheel anti-lock braking system with 4 ABS channels

Safety Lights--Daytime running lights

Front Airbags--Dual airbags with passenger front-impact side cancellable airbag

Airbag Occupancy Sensor--Airbag occupancy sensor

Ignition Disable--PASS-Key III immobilizer security

Tracker System--Tracker system

#### **Comfort and Convenience Features**

Service Interval Warning--Service interval warning

PRND in IP--PRND in IP

Tinted Windows--UV Protection

Windshield--Variable intermittent front windshield wipers

Sunvisor Strip--Front windshield sun visor strip

Rearview Mirror--Day-night rearview mirror

Dome Light--Dome light

Variable IP Lighting--Variable IP lighting

Other Console--Engine cover console with storage

Cupholders--Front cupholder

Instrument Panel Storage--Instrument panel bin

Dashboard Storage--Dashboard storage

Door Bins--Driver and passenger door bins

A/C & Heat--Air conditioning

Radio--AM/FM stereo, clock, seek-scan

Speakers--2 speakers

Radio Theft Deterrent--TheftLock radio theft deterrent

Antenna--Fixed antenna

turn-by-turn navigation directions--OnStar Turn-by-Turn Navigation

Retained Accessory Power--Retained accessory power

12V DC Power Accessory Outlet--2 12V DC power outlets

Emergency SOS--OnStar and Chevrolet connected services capable

Internet Access Capable--4G LTE Wi-Fi Hotspot capable internet access

AC Power Outlet--AC power outlet

Instrumentation--Analog instrumentation display

Tachometer--Tachometer

Oil Pressure Gauge--Oil pressure gauge

Water Temp Gauge--Water temperature gauge

Volt Gauge--Voltmeter gauge

Systems Monitor--Systems monitor

Trip Computer--Trip computer

Trip Odometer--Trip odometer

Engine Hour Meter--Engine hour meter

Battery Warning--Battery warning

Lights On Warning--Lights on warning

Key in Ignition Warning--Key warning

Low Fuel Warning--Low fuel warning

## **Seating and Interior**

Seating Capacity--Capacity of 2

Front Seats--Bucket front seats

Front Head restraints--Fixed front head restraints

Front Armrest--Driver and passenger front armrests

Driver's Seat--4-way adjustable driver seat with manual reclining, manual fore/aft

Passenger's Seat--4-way adjustable passenger seat with manual reclining, manual fore/aft

Front Seat Trim--Vinyl faced front seats with vinyl side and back

Headliner--Front cloth headliner

Front Floor Trim--Front vinyl/rubber floor covering

#### **Exterior Features**

Side Impact Bars--Side impact beams

Front License Plate Bracket--Front license plate bracket

Body Material--Fully galvanized steel body material

Window Moldings--Black side window moldings

Front Windshield Moldings--Black front windshield molding

Door Handles--Black door handles

Grille--Black grille

Door Count--2 doors

Exterior Mirrors--None

Bumpers--Front black bumpers

Exterior Lights--Aero-composite halogen fully automatic headlamps with multiple headlamps, delay-off

Paint--Clearcoat monotone paint

#### Warranty

Basic--36 month/36,000 miles

Powertrain--60 month/60,000 miles

Corrosion Perforation--72 month/100,000 miles

Roadside Assistance--60 month/60,000 miles

Maintenance--12 month/unlimited mileage

#### **Dimensions and Capacities**

output--401 hp@5,200 rpm

torque--464 lb.-ft.@4,000 rpm

bore x stroke & compression ratio--4.1" bore x 3.9" stroke with a 10.80:1 compression ratio

1st gear ratio--4.030

2nd gear ratio--2.360

3rd gear ratio--1.530

4th gear ratio--1.150

5th gear ratio--.850

6th gear ratio--.670

reverse gear ratio--3.060

Traction Battery Type--None

curb weight--5,275 lbs.

GVWR--14,200lbs.

Front GAWR--4,600 lbs.

Rear GAWR--9,600 lbs.

Front Axle Capacity--4,600 lbs.

Rear Axle Capacity--9,600 lbs.

Front Spring Rating--4,600 lbs.

Rear Spring Rating--9,600 lbs.

payload--8,870lbs.

GCWR--20,000 lbs.

front legroom--41.3"

front headroom--40.2"

front hiproom--65.5"

front shoulder room--68.8"

length--285.3"

body width--79.3"

body height--83.5"

wheelbase--177"

Cab to Axle--117.99 " from cab to axle

Frame Yield Strength--35,000.00 frame yield strength (psi)

front track--67.8"

turning radius--30.8' fuel tank--32.0 gal. min ground clearance--8.3" max ground clearance--9.3"